

LT-4100 IN SHORT

- 2 x Voice Channels (high quality)
- IP-data: 22 kbps (up) / 88 kbps (down)
- Single antenna cable solution (up to 500 m)
- Handset included in the box
- Support for external SIP PABX and SIP handsets (up to 8)
- POTS through Analogue Telephone Adaptors (ATA)
- High-performance GNSS/GPS receiver

- Ethernet LAN interface on control unit
- Large 4.3" TFT display supporting day and night modes
- Voice prompt audio feedback
- Firewall and user authentication for high level of security
- IP-data management (configuration of outgoing firewall, port forwarding, etc.)
- Web server for configuration and maintenance
- Prepared for Iridium Certus GMDSS

PRODUCT DESCRIPTION

The LT-4100 Satellite Communications System (Iridium Certus 100) is a maritime satellite communication product from Lars Thrane A/S. The LT-4100 system is designed for the professional market (deep sea, fishing, and workboats), but can be used for the leisure market as well. The LT-4100 system meets all standards and certification requirements needed for worldwide maritime satellite communication equipment.

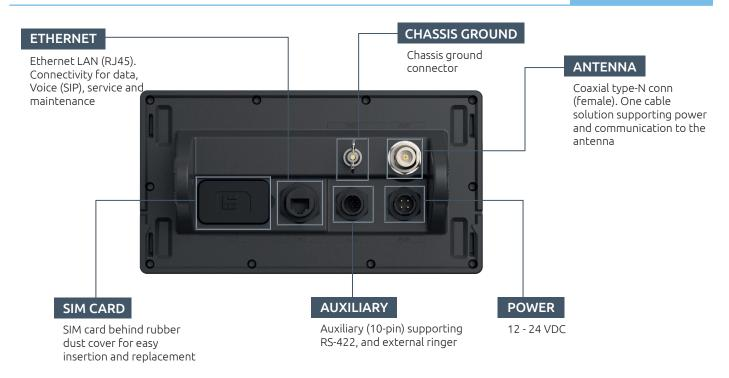
The LT-4100 system has voice and data capabilities with 100% global coverage provided by the Iridium® Network. The LT-4100 system consists of a control unit, antenna unit, handset, and cradle.

A single coaxial cable connects the control unit with the antenna unit. Using a standard coaxial cable, up to 500 meters of separation between the units can be obtained, giving freedom to mount the antenna unit in the best possible location, with free line of sight to the satellites.

The LT-4100 system can be used as the primary satellite communication product on vessels, covering the basic communication needs in terms of connectivity (ship to ship / ship to shore). The LT-4100 system offers 2 high quality voice channels, and IP-data 22 kbps (up) / 88 kbps (down), making it the perfect satellite communication product on board any vessel.

PRODUCT FEATURES





INSTALLATION OPTIONS

ANTENNA MOUNTING KITS



Pole Mount (1.5" pipe, Ø38.8mm) Antenna Unit



Pole Mount (2.0" pipe, Ø53.0mm) Antenna Unit

CONTROL UNIT MOUNTING KITS

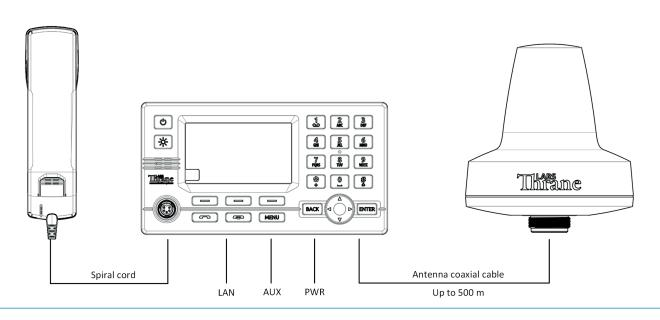


Bracket Mount Control Unit



Flush Mount Control Unit

SYSTEM CONFIGURATION



300

LT-4100 SATELLITE COMMUNICATIONS SYSTEM

Certification & standards RED, FCC, ISED, RoHS 2, Iridium®

Vibration, operational IEC 60945

Vibration, shockHalf sine 20 g/11 msCompass Safe Distance, std.0.3 - 1.4 m (1.0 - 4.6 ft)Compass Safe Distance, steer.0.3 - 0.9 m (1.0 - 3.0 ft)

Power consumption: operating mode, max 41 W Power consumption: standby mode, max 21 W Power consumption: sleep mode, max 0.1 W

LT-4110 Control Unit

Weight 0.67 kg (1.48 lbs)

Dimensions 224.0 x 120.0 x 70.0 mm (8.82 x 4.72 x 2.76 in)

Temperature, operational -15°C to +55°C (+5°F to +131°F)

IP rating, dust and water IP32

Interfaces Ethernet, auxiliary, DC input, chassis ground

Antenna Unit (N conn.), handset, Bluetooth,

SIM card

Input power 12-24 VDC (2.2-1.7 A)*

LT-3120 Handset Unit

Weight (handset + wire) 0.30 kg (0.66 lbs)

Dimensions 52.8 x 208.8 x 38.2 mm (2.08 x 8.22 x 1.50 in)

Temperature, operational $-15^{\circ}\text{C to} +55^{\circ}\text{C (+5^{\circ}F to} +131^{\circ}\text{F)}$

IP rating, dust and water IP32

LT-4130 Antenna Unit

Weight 1.39 kg (3.05 lbs)

Dimensions $182 \times \emptyset \ 162 \ mm \ (7.16 \times \emptyset \ 6.39 \ in)$ Temperature, operational $-40 ^{\circ}\text{C to} \ +55 ^{\circ}\text{C} \ (-40 ^{\circ}\text{F to} \ +131 ^{\circ}\text{F})$

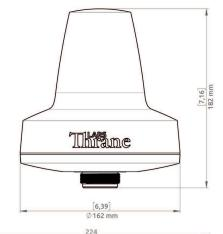
IP rating, dust and water IP67

Interfaces Control Unit (N conn.)

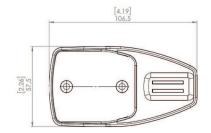
Antenna communication cable Coaxial cable, up to 500 m (1500 ft)

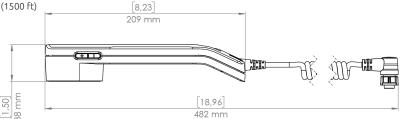
Warranty 2 years
Maintenance None

* When 12 VDC input power is used, the maximum cable length will be reduced and thus less power.









IN THE BOX

LT-4110 Control Unit	P/N: 51-102663
LT-3120 Handset	P/N: 51-100988
LT-3121 Cradle	P/N: 51-101181
LT-4130 Antenna Unit	P/N: 51-102365
Bracket Mount, Control Unit	P/N: 91-100771
Power Cable, 3m	P/N: 91-102118
User & Installation Manual	P/N: 95-102576

ACCESSORIES

Flush Mount, Control Unit	P/N: 91-100772
Pole Mount (1.5" pipe, Ø38.8mm), Antenna Unit	P/N: 91-100774
Pole Mount (2.0" pipe, Ø53.0mm), Antenna Unit	P/N: 91-102550
Auxiliary Cable, 3m	P/N: 91-100768
Coaxial Cable Ø4.9mm (up to 100m)	
Coaxial Cable Ø10.3mm (up to 500m)	
Crimping Tool for Coaxial Cable Ø4.9mm and Ø10.3	mm



Lars Thrane A/S Skovlytoften 33 DK-2840 Holte, Denmark

Phone: +45 88 30 10 00 Fax: +45 88 30 10 09

Email: sales@thrane.eu CVR DK-36042443 www.thrane.eu